



18" Dual Passive Subwoofer System

#### **Key Features:**

- Premium JBL Transducers with extremely high power handling
- ► Rugged, versatile enclosures
- ► Full Integration into Audio Architect
- ► Maximum SPL Output: 141dB
- ► System Type: Passive Dual 18", subwoofer
- Frequency Range (-10dB): 30Hz 150Hz
- ► Frequency Response (- 3dB): 47Hz -120Hz
- ▶ JBL Professional Tunings available for Crown XTI 2, Crown Itech HD, and dbx DriveRack 360
- ▶ Accepts JBL WK-45 Caster Kit
- ▶ Indexing feet for stacking and cardioid deployment
- ► Lightweight poplar plywood cabinets made structurally sound with tongue and groove joints and protected by JBL's tour proven DuraFlex™ finish



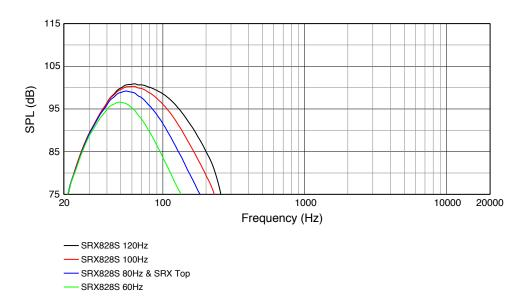
### **Applications:**

- ▶ The SRX828S is a passive portable subwoofer in the SRX800 series from JBL Professional. It has been designed to deliver class leading performance in a variety of applications including small and medium sized installations and tours. When used in conjunction with the SRX800 full range systems and other SRX800 subs, SRX828S in an integral part of a high performance, fully configurable loudspeaker system.
- With indexed feet and a lightweight design, the SRX828S can be configured for a variety of applications, including being stacked in a cardioid configuration for large shows on stage.
- ▶ For incredible extended low frequency response, the SRX828S uses an 18-inch woofer with JBL's patented Differential Drive Technology for reduced weight while maximizing power amp efficiency. 3" voice coils and dual ferrite drivers deliver exceptionally low distortion and extended low frequency response.
- ▶ The SRX828S is supported with tunings for Crown XTI 2 amplifiers, Crown Itech HD amplifiers, and dbx DriveRack 360 signal processors, all of which can be controlled as part of a comprehensive system with Harman Audio Architect.
- With best in class 18mm wooden enclosures, 14 gauge steel grilles, and JBL's Patented DuraFlex finish, SRX800 speakers are built to last and withstand a lifetime of hard tour use.

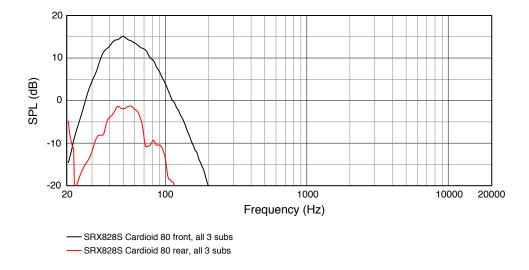
### **Specifications:**

System:	
System Typ	rpe: Passive dual 18", subwoofer system
Maximum SPL Outp	out: 141 dB
Frequency Range (-10 d	IB): 30Hz – 150Hz
Frequency Response (-3 d	B): 47Hz – 120Hz
Power:	
System Power Ratin	ng: 4800W Peak, 2400W Program, 1200W Continuous
Nominal Impedan	nce: 4 Ohm
Connecto	ors: NL4 Input, NL4 Loop-thru (+/-1 or +/-2 Selectable)
Operational Mod	des: Passive
Speaker:	
LF Driv	ver: (2x) 2279H
Crossover Frequence	ncy: 80hz
Enclosure:	
Materi	rial: 18mm plywood
Handl	lles: 8
Fini	ish: Obsidian Duraflex™ finish
Gril	ille: Powder coated, Onsidian, 14-gauge perforated steel with acoustically transparent black cloth backing
Dimensions (L x W x F	H): 26.79" x 47.42" x 22.57" (681mm x 1205mm x 574mm)
Weig	ght: 137.0 lbs (62.1 kg)

# Frequency Response (Main Tuning)

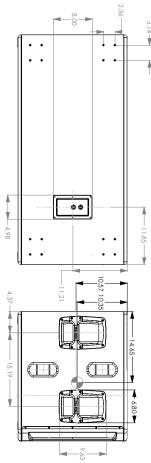


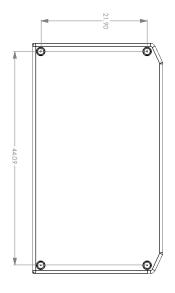
## Frequency Response (80Hz)

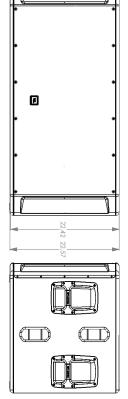





#### **Dimensions:**











JBL Professional 8500 Balboa Boulevard, P.O. Box 2200 Northridge, California 91329 U.S.A. © Copyright 2015 JBL Professional www.jblpro.com